

TOWN OF PLAINFIELD **ZONING AND BUILDING PERMIT APPLICATION**



DPS15602 1C 0507

Property owner:	lob & Trisha Delie	tro
	20. Box 44	
<u> </u>	Meriden, NH 0377	10
Phone number: 603-510-0	Street Address of project 2. Tax Map and Lot # 000.	30 Whitakur Rul 263 1000018
Permit Type (circle one): build	ding zoning	
240x30 agri	ion of the project including, when approp	
Concrete pie	ers, grave floor	
Lot size: <u>30</u> acres	Proposed project distance	
	front $\frac{>100}{}$, rear $\frac{>100}{}$, sid	e <u>>100</u> side>100'
Zoning District	RR	Town Use:
State Approved Septic Design	# N/A	Current Use Y/X
Driveway Permit	#_N/A	ZBA Y/X PB Y/X
	Contractor Information	
Builder	Electrician	Plumber
Name Owner		
Phone #		
Applicant's signature:	8- / Traism Debut	Date
DI '1 C.1 1	Required Attachments	. 7.11 1
hand drawn map detailing the pro-	etailing the project. If construction plans oject.	s are not available attach a
any questions about your applicat	receipt of the proper fee. If you are unstion, contact the town office (603-469-32)	201).
	TOWN ACTION	
Permit #_19-25Approved	Reviewed Byilding Ins	spector/Coning Administrator
Denied	Robert W. John	
Date: 5/1/19	Eur 1 De	<u> </u>
	Boa	ard of Selectmen DPS15602 1C 0507



Jamaica Cottage Shop, Inc.

P.O. Box 106 Jamaica, Vermont 05343 Voice 802-297-3760 FAX 802-297-2825

dmangano@JamaicaCottageShop.com

Date January 16, 2019

To whom it may concern:

Jamaica Cottage Shop, Inc. Vermont Post and Beam Buildings Wind Load Certification

Thank you for your recent inquiry of wind and snow load certification for the 20x30 Vermont Cabin design. This letter is to certify both the horizontal and vertical rating loads for rough sawn hemlock framing.

Wind Load

The cottage is rated for a horizontal wind load of 80 mph and gusts to 100 mph if the building is anchored to the ground. The loads can be increased to 100 mph sustained and gusts to 130MPH as long as the hurricane and earthquake package is installed at time of assembling of the building. The building must be anchored to the ground and all the fastening hardware supplied in the package be installed correctly.

Snow Load

The cottage is rated for a vertical snow load of 80 lbs. per square foot. The load rating can be increased to 100 lbs. per square foot by adding additional rafters moving the on center spacing from 24" to 16".

The plans for this project are included with this package.

For more information please contact us.

Domenic My of

Domenic Mangano President/Senior Designer

Thank you for your interest in Jamaica Cottage Shop. Your business is appreciated.

Please contact us if you have any questions or concerns.

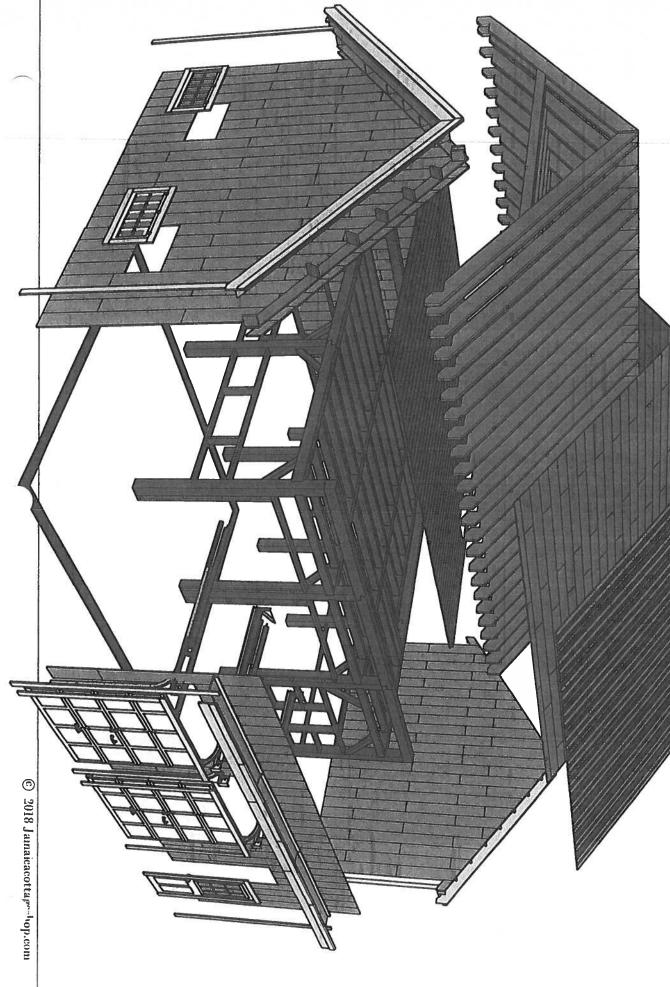
http://www.JamaicaCottageShop.com



24x30 Two Bay Garage

Jannaica Cottage Shop Inc. 170 Winhall Station Rd South Londonderry, VT 05155 JanuaicaCottageShop.com

866.297.3760





Jamaica Cottage Shop, Inc. 170 Winhall Station Road S. Londonderry, VT 05155 Voice 802-297-3760 Fax 802-297-2825 plans@JamaicaCottageShop.com

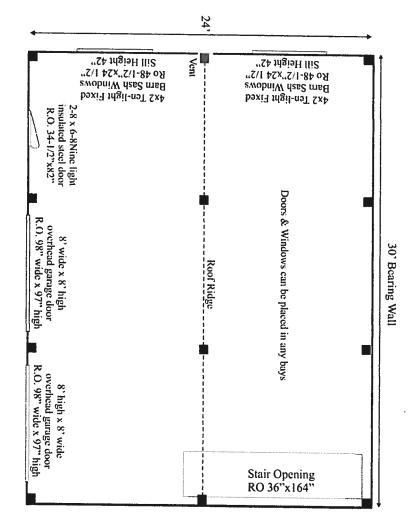
24x30 Garage 10' Loft Introduction

Thank you for choosing Jamaica Cottage Shop. We are confident that you will truly enjoy this project. Take your time, read these instructions all the way through and study the drawings. Gather your tools and materials and read these instructions and study the drawings again. Take note of the half- lap joints in the upper corners Measure carefully. We use rough-cut full dimension hemlock for our framing and eastern white pine for everything else (except floors). This native rough-sawn lumber can and does vary in size and width. A ¼" difference is not uncommon. Such lumber may not be available in your area. If you are experiencing difficulty finding the lumber or if you are just short on time. pre-cut lumber packages for these plans are possible through Jamaica Cottage Shop, Inc. Contact us for a quote for a pre cut lumber package.

There are two options for this kit. Option-A Has the overhead doors on the bearing wall.

Option-B has the overhead doors on the gable wall.

The plans and cutlist are the same for each. depending on your preference you can do either.



The information in these plans

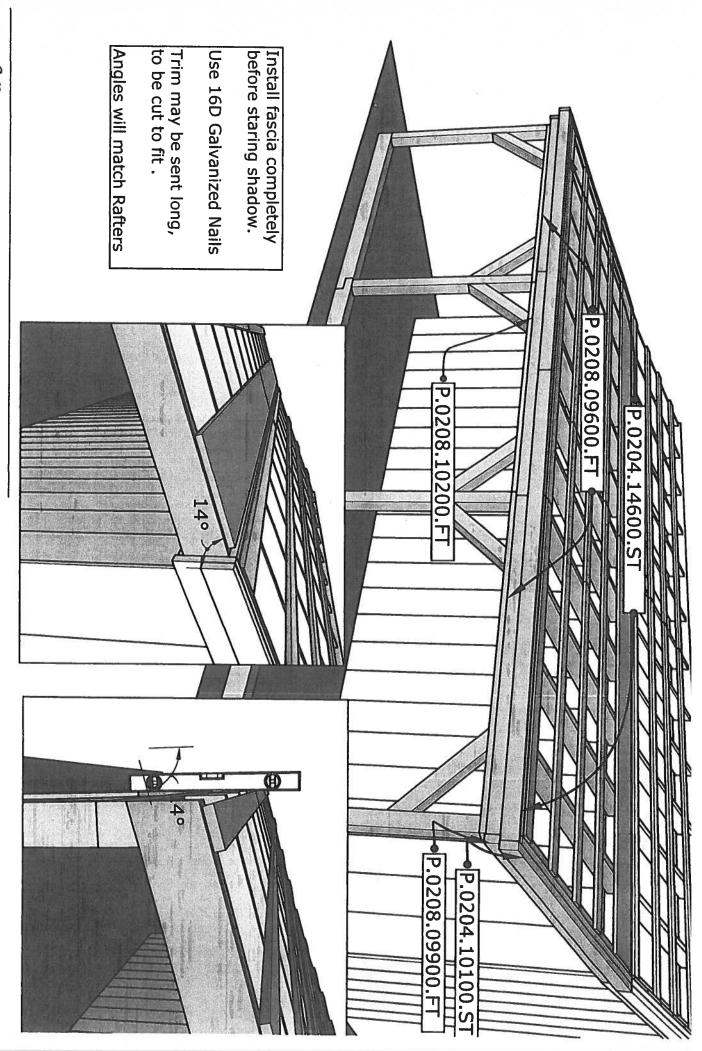
Contact us for a quote for a Pre Cut Kit.

This kit is not recommended for homeowner assembly. A licensed contractor is advised. This design uses heavy 8x8 posts & beams, lifting equipment is advised to help raising the bents and moving material into place. Cutting will be required for sections of the assembly such as flooring, siding, and roof sheathing.

See our website for a list of our recommended assemblers who can help get the job done right- safely and in timely manner.

http://jamaicacottageshop.com/recommended-assemblers/

www.JamaicaCottageShop.com



6 8x24 Overhang- Trim

Jamaica Cottage Shop Inc.
170 Winhall Station Rd
South London y, VT 05155
JamaicaCottae...,100n.com